



Rare Earth Magnet DIANET®

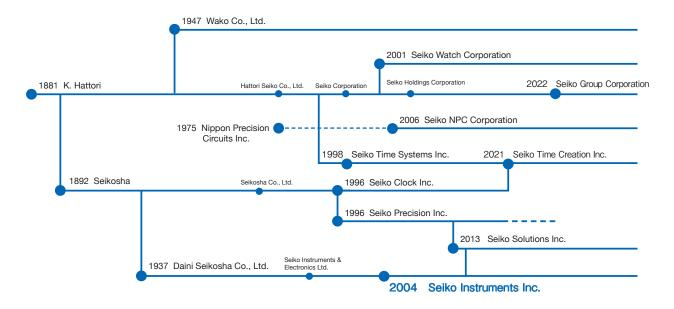


Creating Time - Optimizing Time - Enriching Time

Seiko Instruments Inc. (SII), founded in 1937 as a member of the Seiko Group specializing in the manufacture of watches, has leveraged its core competency in high precision watches to create a wide range of new products and technologies.

Over the years SII has developed high-precision processed parts and machine tools that pride themselves on their sub-micron processing capability, quartz crystals that came about as a result of our quartz watch R&D, and electronic components such as micro batteries. Optimizing our extensive experience and expertise, we have since diversified into such new fields as compact, lightweight, exceedingly quiet thermal printers, and inkjet printheads, a key component in wide format inkjet printers for corporate use.

SII, in the years to come, will maintain an uncompromised dedication to its time-honored technologies and innovations of craftsmanship, miniaturization, and efficiency that meet the needs of our changing society and enrich the lives of those around us.



Genealogy of Seiko Group

CONTENTS

DIANET [®] Samarium Cobalt Magnet	6
IATF16949 Certification4	
Basic Characteristics5	,
Temperature Characteristics6	;
Heat-demagnetizing Factor	
and Processing-related Deterioration7	,

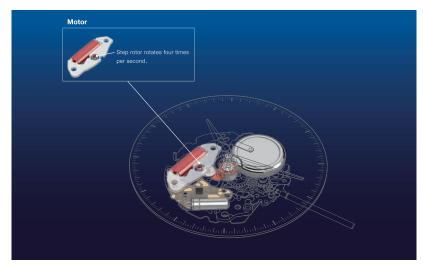
Surface Processing and Measurement8
Check Sheet for Quotation9
Environmental Policy / Cautions 10
Product Introduction11

DIANET[®] Samarium Cobalt Magnet

"DIANET", Which has its origin in rotor magnets of quartz watches, has superior heat resistance and strong magnetic force even though its outside diameter is only 1 mm or less. "DIANET" is used for a wide range of automotive products, and its advanced quality

and performance are highly recognized.

Leveraging SII's strength in technologies for small-sized



Internal quartz watch movement

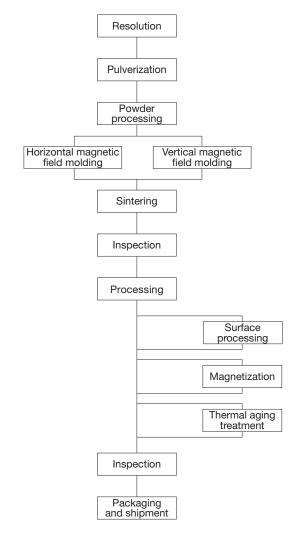
products, DIANET[®] is used in other applications in addition to quartz watches, including actuators for smartphone cameras and medical devices.



Quartz watch movement

Features of DIANET

- Superior heat resistance and reflow mountable.
- Superior corrosion resistance. No corrosionrelated deterioration of magnetic properties.
- No processing-related deterioration of magnetic properties, thus contributing to equipment downsizing and reducing energy consumption.
- Superior precision processing that meets dimensional tolerance requirements in microns.
- Minimum dispersion of magnetic characteristics achieved with SII's unique processing technology.
- Our near net shape processing technology makes it possible to provide magnets at low cost.



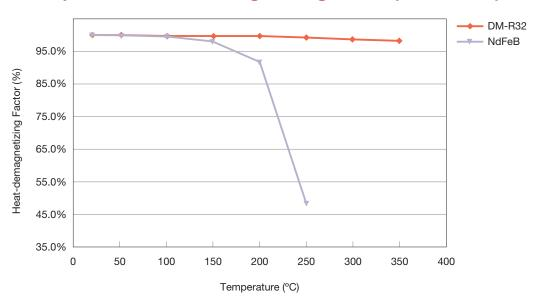
Manufacturing process



SII acquired IATF16949 certification for its magnet products. IATF16949 is an international standard specifying the requirements of a quality management system for automotive production.

DM-R32

		Residual magnet flux density		Coercive force				Maximum energy product	
System	Material	Br		bHc		iHc		BHmax	
		(T)	(G)	(kA/m)	(Oe)	(kA/m)	(Oe)	(kJ/m³)	(MGOe)
2-17 based (Sm ₂ Co ₁₇)	DM-R32	1.08 to 1.14	10,800 to 11,400	748 to 859	9,400 to 10,800	1,592 ≤	20,000 ≤	214 to 247	27.0 to 31.0



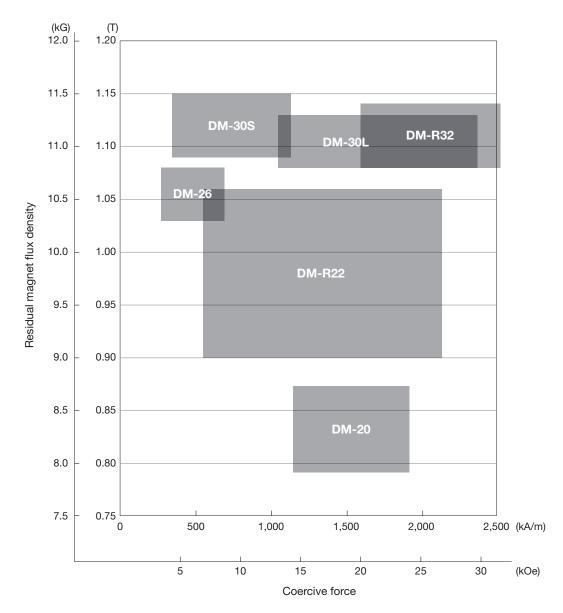
Comparison of Heat-demagnetizing Factor (FLUX value)

The heat-demagnetizing factor varies depending on the usage environment and conditions. This does not guarantee the heat-resistant temperature.

Basic Characteristics

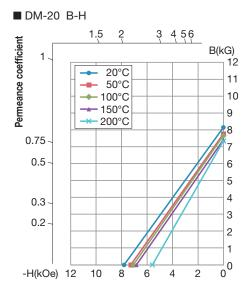
		Residual magnet flux density			Coerd	Maximum energy product			
System	Material	Br		bHc		iHc		BHmax	
		(T)	(G)	(kA/m)	(Oe)	(kA/m)	(Oe)	(kJ/m³)	(MGOe)
1-5 based (SmCo₅)	DM-20	0.79 to 0.87	7,900 to 8,700	613 <	7,700 <	1,114 to 1,910	14,000 to 24,000	123 <	15.5 <
	DM-R22	0.90 to 1.06	9,000 to 10,600	588 to 796	7,400 to 10,000	580 to 2,109	7,300 to 26,500	155 to 215	19.5 to 27.0
	DM-26	1.03 to 1.08	10,300 to 10,800	302 to 637	3,800 to 8,000	302 to 668	3,800 to 8,400	155 to 215	19.5 to 27.0
2-17 based (Sm2Co17)	DM-30S	1.09 to 1.15	10,900 to 11,500	405 to 756	5,100 to 9,500	374 to 1,115	4,700 to 14,000	200 to 239	25.0 to 30.0
	DM-30L	1.08 to 1.13	10,800 to 11,300	684 <	8,600 <	1,074 to 2,348	13,500 to 29,500	200 to 243	25.0 to 30.5
	DM-R32	1.08 to 1.14	10,800 to 11,400	748 to 859	9,400 to 10,800	1,592 ≤	20,000 ≤	214 to 247	27.0 to 31.0

Range of Magnetic Characteristics

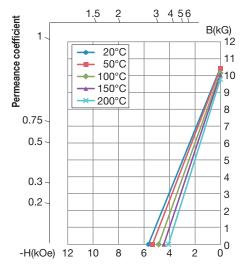


Note: Magnetic characteristics will vary depending upon the customer's specified dimensions and shape. Please contact us for details.

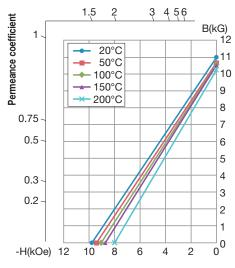
Temperature Characteristics

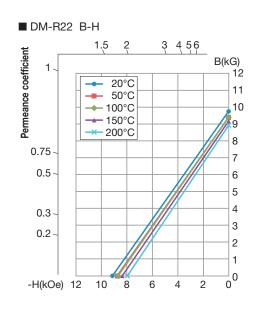


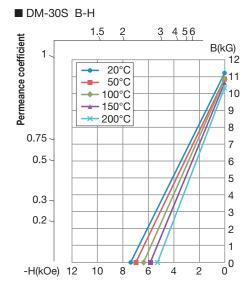
■ DM-26 B-H

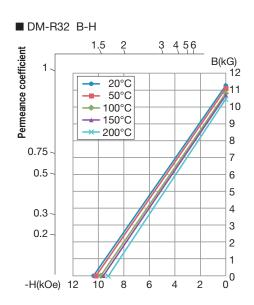








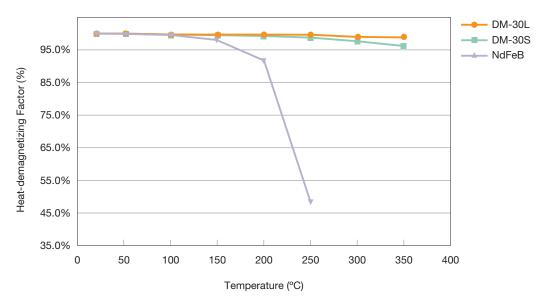




Heat-demagnetizing Factor

Samarium cobalt magnets (SmCo magnets) have a Curie temperature* of over 800°C, which is higher than that of Neodymium magnets (NdFeB magnets). This superior heat resistance enables reflow soldering for the mounting process.

* Curie temperature (Tc): the temperature at which a ferromagnetic substance becomes paramagnetic on heating.



Comparison of Heat-demagnetizing Factor (FLUX value)

The heat-demagnetizing factor varies depending on the usage environment and conditions. This does not guarantee the heat-resistant temperature.

Processing-related Deterioration

Compared to Neodymium magnets (NdFeB magnets), samarium cobalt magnets (SmCo magnets) do not easily deteriorate during processing. Accordingly, the magnetic property of samarium cobalt does not deteriorate when processed into micro magnets.

Surface Processing

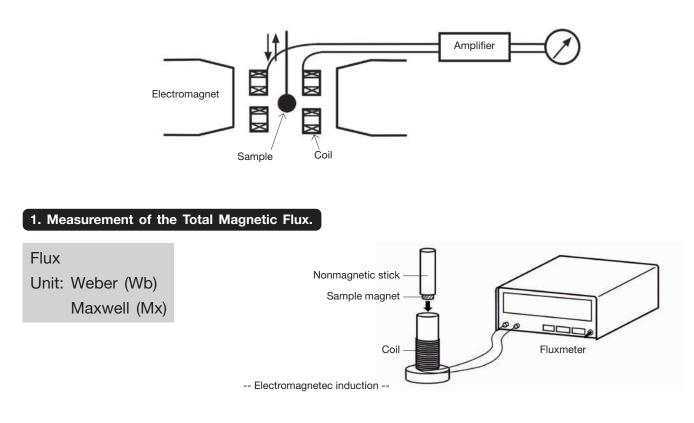
Depending on usage, we recommend nickel electroplating to be conducted.

- Protects the surface of the magnet, and prevents chipping.
- Prevents generating magnetic powder due to breakage or chipping, and eases handling.

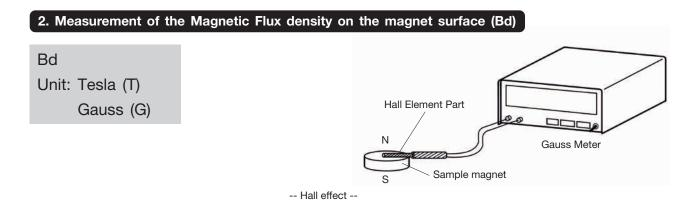
Measurement of Demagnetization Curves

Vibrating sample magnetometer

Vibrating sample magnetometers measure residual flux density, coercive force, and maximum energy product.



Measures the amount of entire magnetic flux of the sample magnet.



Measures the amount of magnetic flux per unit area on the surface of the sample magnet.

Check Sheet for Quotation

Please fill out the following form to receive a quotation.

1. Specifications

1-1. Dimensions and tolerance

	Dimensions	Tolerance
D or L ₁		
d or L ₂		
t		

D t 1-2. Characteristics · Simplified schematic Br: iHc: bHc: d BHmax: t 1-3. Magnetic or nonmagnetic 1-4. Magnetization direction (D·L₁·L₂·t) L_2 1-5. With/without markings 1-6. With/without surface treatment L 1-7. Usage temperature: Min. / Max. 1-8. High temperature conditions: Time: / Frequency: / No. of times: 1-9. Mounting method (bonding, insertion, caulking, etc.)

1-10. With/without reflow soldering

2. Number of samples

- 3. Mass production quantity
- 4. Mass production timing
- 5. Usage
- 6. Desired price (yen/piece)

Environmental Policy

The Seiko Group recognizes that the preservation of the global environment is one of the most important issues in the world today. We will constantly strive to help realize a sustainable society that will benefit everyone.

- 1. We are committed to a wide range of environmentally responsible activities, and we will continue to make unceasing efforts to improve our environmental performance, thereby providing increased value for all our stakeholders.
- 2. We not only comply with all relevant laws and regulations, but also go far beyond legal compliance in our efforts to reduce environmental risks and prevent pollution.
- 3. Being acutely aware of the part we have to play in mitigating climate change, we are working hard to reduce greenhouse gas emissions.
- 4. Because we recognize the limits of our precious natural resources, we are increasing our efforts to reuse and recycle every resource possible.
- 5. We are also working to preserve biodiversity, recognizing that our business activities inevitably affect surrounding ecosystems, and that we also benefit from the health and diversity of those systems.
- 6. We rigorously ensure proper management of all chemical substances used in production as well as any that are contained in our finished products.
- 7. We consider the environment throughout the entire life cycle of our products. We are proud that our products and services actively contribute to environmental conservation.
- 8. Environmental responsibility starts as a management imperative, but to effectively carry out that mission requires the understanding and cooperation of every employee throughout our Group. With that in mind, we are working to raise everyone's environmental awareness so that all of us can work together to protect and nurture our natural environment.
- 9. Transparency is another part of our social responsibility. We are therefore promoting active disclosure of material information about our environmental activities and promoting increased communication with local, regional, and global stakeholders.
- 10. In order to derive maximum benefits from these policies, we establish clear environmental targets and strategies to attain them. Then we steadily improve our efforts by constantly re-examining both our targets and our progress towards achieving them.

Cautions When Using Magnets

WARNING

- It is extremely dangerous to place magnets near persons who have electronic medical devices such as pacemakers installed. There is a risk of damage to normal operation status of the medical device. Please use with highest caution.
- Be careful not to swallow magnets. If a magnet has been swallowed, consult a physician immediately. Keep magnets out of the reach of children.

CAUTION

- Depending on the size and shape used, a magnet may not achieve the magnetic characteristics values noted in the catalogue. Confirm in advance by using a sample, etc.
- When magnetization is performed by the customer, allocate sufficient magnetic field for the material and coercive force. When the strength of the magnetic field is insufficient, magnetic characteristics of the original design specifications may not be obtained. Consult with the manufacture for the size of the magnetic field needed for magnetization.
- Avoid using and storing magnets in the following environments. Weather resistance differs according to the material of each magnet, so consult in advance about corrosion prevention, etc.
 - 1. Corrosive gas atmosphere (CI, NH3, SOx, NOx)
 - 2. Highly conductive environment (in water containing electrolytes, etc.)
 - 3. Hydrogen atmosphere
 - 4. Acidic, alkaline, or organic solvents, etc.
 - 5. In water or oil
- When using an adhesive to bond the yoke and hole piece, etc., of two magnets, confirm reliability by inspecting the type, volume, conditions, and strength, etc., of the adhesive.
- When performing processes such as press fitting or shrink fitting, there is a risk of degradation of the magnetic characteristics or cracking of the magnet or its counterpart materials. Be sure to confirm in advance by using a sample.
- A magnetized magnet absorbs debris such as iron powder, so remove it from its packing case in a dust free environment.
- Magnets are susceptible to shock, and cracking and chipping occur easily, so
 handle with care. When cracking or chipping occur during handling, there is a
 risk of degradation of characteristics or strength.
- Magnets are generally made from materials that chip easily, so handle with care. Store in a place where shock will not occur. In addition, be sure to store in a location where the magnet will not come into contact with rain-water, etc.
- Magnetized magnets should be covered with a non-magnetic material such as a wooden box after clearly marking the fact that the magnet is magnetized.
- When a magnet is placed close to a magnetic tape, floppy disk, prepaid card, ticket, or electronic watch, there is a risk that the magnetic recording will be damaged and that the item will become magnetized and no longer be usable. There is also a risk of cards and tickets becoming unusable due to the effect of an electronic key, so do not place electronic keys in your pocket together with cards, tickets, etc.

- Persons who are sensitive to or have allergic reactions to metal may develop rashes or redness of the skin if they come into contact with a magnet. If such reactions are known to occur, do not touch magnets.
- Typically, components of a magnet may begin to dissolve in water, so do not drink water that has been in contact with a magnet.
- Magnets typically crack easily. A magnet fragment may enter the eye or cause injury, so use caution in handling.
- The absorption force of magnets is strong, so be careful not to let your hand get pinched.
- The alloy powder of rare earth magnets is specified by fire safety law as class II (flammable solid) and class I hazardous materials. There is a danger of ignition or inflammation of fine powder generated due to friction during use of a magnet, so do not use in such a way that risks generating magnetic powder.
- There is a danger of auto-ignition with fine particles of rare earth magnets, so when processed by the customer, do not leave chips or filings in the atmosphere, and be sure to store these in a container filled with water. As a preparation in case a fire starts, have sand available for use. If a fire begins, cover the fire with the sand, and remove flammable objects.
- Avoid storing in locations with high temperature and high humidity.

IMPORTANT

- 1. The information herein is subject to change without notice.
- Neither reproduction, duplication nor unauthorized use of this catalog in whole or part is allowed without the prior written approval of Seiko Instruments Inc.
- The colors of the products reproduced herein ("Products") may be different from the actual colors. Check colors on actual products before using the Products.
- 4. Circuits and respective application methods described herein are for reference only. Seiko Instruments Inc. shall not be liable for any damages or losses resulting from any claim by third parties that any Products or application methods described herein infringe any right intellectual property right. All intellectual property rights with respect to the Products belong exclusively to Seiko Instruments Inc.

Seiko Instruments Inc. does not grant users of the Products any right or license to the Products hereunder.

- 5. When Products include Strategic Products (or Services) stipulated in the Foreign Exchange and Trade Control Law, they shall not be exported without permission of governmental authorities.
- 6. The Products are designed for consumer equipment and cannot be used as part of any device or equipment which influences the human body or requires a significantly high reliability, such as physical exercise equipment, medical equipment, disaster prevention equipment, gas related equipment, vehicles, aircraft and equipment mounted on vehicles.

PRECISION, CRAFTSMANSHIP and MINIATURIZATION





Micro-Energy Division who manufactures the products described in this catalog holds the ISO 9001 quality management system certificate, and the ISO 14001 environmental management systems certificate.



www.sii-me.com

Seiko Instruments Inc.

Electronic Components Sales Head Office 1-8, Nakase, Mihamaku, Chiba-shi, Chiba 261-8507, Japan Telephone:+81-43-211-1735 Facsimile:+81-43-211-8034

Asia

Seiko Instruments Trading (H.K.) Ltd. 7/F, Ying Tung Industrial Building, 802 Lai Chi Kok Road, Kowloon, Hong Kong Telephone: +852- 2494-5111 Facsimile: +852- 2424-0901

Seiko Instruments Taiwan Inc. 2F., No. 143, Changchun Rd., Taipei, Taiwan R.O.C. Telephone: +886-2-2563-5001 Facsimile: +886-2-2563-5580

Europe

Seiko Instruments GmbH Siemensstrasse 9 D-63263 Neu Isenburg, Germany Telephone: +49-6102-297-0 Facsimile: +49-6102-297-50100 Email:info@seiko-instruments.de http://www.seiko-instruments.de Seiko Instruments (Shanghai) Inc. Room 2701, 27th Floor, Shanghai Plaza, 138 Mid Huaihai Rd., Shanghai 200021, China Telephone: +86-21-6375-6611 Facsimile: +86-21-6375-6727

Seiko Instruments (Shanghai) Inc. Shenzhen Branch

Room 2215, Office Tower, Shun Hing Square Di Wang Commercial Centre, 5002 Shen Nan Dong Road, Shenzhen, 518008, China Telephone: +86-755-8246-2680 Facsimile: +86-755-8246-5140

North/Central/South America

Seiko Instruments U.S.A., Inc. 21221 S. Western Ave., Suite 250, Torrance, CA 90501, U.S.A. Telephone: +1-310-517-7802 Facsimile: +1-310-517-7792 Email:info@seikoinstruments.com http://www.sii-me.com

Contact us

(Specifications are subject to change without notice.)

Released in February 2023